

LOG BOOK

V#1 dated 13/04

This log book has a total of 20 pages • Also available at www.spasummerclassic.com

- Obligation to sort bio-waste
- 1 Timetable Friday 26, Saturday 27, Sunday 28
- 2 Thursday, April 25 Untimed open practice 103 dB
- 3 Map of the Paddock
- 4 How and When to reach the paddock?
- 5 Coming with a Motor Home?
- 6 Signing on
- 7 Transponders
- 8 Mandatory Safety Equipment
- 9 Inspection of Equipment
- 10 Scrutineering of the Car
- 11 Briefing
- 12 Noise Regulations
- 13 Radio Communication Authorisation
- 14 Oil Pollution Prevention
- 15 Security Fire Instructions









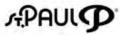




TOURENWAGEN LEGENDEN



POWERED BY

















Obligation to sort bio-waste

From now on all bio-waste must be subject to specific sorting. The entire site will be equipped with a certain number of bins dedicated specifically to bio-waste, along with the usual all-purpose, PMC (plastic, metal, drink containers), paper/cardboard bins and bottle banks. These bins will be located in boxes, near "food & beverage" outlets, paddocks, etc.

The Spa-Francorchamps Circuit herewith asks that you scrupulously respect these new legal obligations. Penalties may be imposed in the event of proven infringements.









TIMETABLE

V2 • 08/03/2024

Thursday, April 25

09:00 - 18:00 Testing - Untimed Open Practices • Max 103 dB • www.spasummerclassic.com

Friday, April 26 Officia	al beginning of the meeting		Max dB on track	Grid #
09:00 +30′ 09:30 Qu	alifying Classic Sports (Car Club - Interseries	105	5
09:45 +30′ 10:15 Qu	alifying Supersixties by	NKHTGT	105	3
10:30 +25′ 10:55 Qu	alifying 1 Historic Champ	ionship '65	115	7
11:10 +30' 11:40 Qu	alifying Colmore YTCC		110	9
11:55 +20' 12:15 Qu	alifying Tourenwagen L	egenden series	115	6
12:30 +25′ 12:55 Qu	alifying NK GT&TC and	Triumph Competition & British HTGT	108	4
13:10 +25′ 13:35 Qu	alifying 2 Historic Champ	ionship '65	115	7
13:50 +30′ 14:20 Qu	alifying Belcar Historic	Cup	105	2
14:35 +30' 15:05 Rad	ce 1 Colmore YTCC		110	9
15:25 +30' 15:55 Rad	ce 1 Tourenwagen L	egenden series	115	6
16:15 +40' 16:55 Rad	se 1 Supersixties by	NKHTGT	105	3
17:15 +40' 17:55 Rad	ce 1 Classic Sports (Car Club - Interseries	105	5
Saturday, April 27				
09:05 +40' 09:45 Rad	ce 1 NK GT&TC and	Triumph Competition & British HTGT	108	4
10:05 +30' 10:35 Rad	ce 2 Tourenwagen L	egenden series	115	6
10:55 +30' 11:25 Rad	se 1 Belcar Historic	Cup	105	2
11:45 +30' 12:15 Rad	ce 1 Historic Champ	ionship '65	115	7
12:35 +40' 13:15 Rad	ce 2 Classic Sports (Car Club - Interseries	105	5
13:35 +40' 14:15 Rad	se 2 Supersixties by	NKHTGT	105	3
14:35 +35' 15:10 Qu	alifying 1 Historic Champ	ionship '81	115	8
15:30 +30' 16:00 Rad	ce 2 Colmore YTCC		110	9
16:20 +30' 16:50 Rad	ce 3 Tourenwagen L	egenden series	115	6
17:10 +45' 17:55 Qu	alifying Spa 3 Hours		107	1
Sunday, April 28				
09:05 +20′ 09:25 Qu	alifying 2 Historic Champ	ionship '81	115	8
09:50 +180′ 12:50 Rad	se Spa 3 Hours		107	1
13:10 +30' 13:40 Rad	ce 3 Colmore YTCC		110	9
13:55 +30' 14:25 Rad	ce 2 Historic Champ	•	115	7
14:40 +40' 15:20 Rad	ce 2 NK GT&TC and	Triumph Competition & British HTGT	108	4
15:35 +90' 17:05 Rad	•	•	115	8
17:25 +30' 17:55 Rad	se 2 Belcar Historic	Cup	105	2





2 Thursday, April 25 - Untimed open practice

Thursday, April 25 is reserved for untimed open practice for the drivers and cars of the following series:

- SPA 3 HOURS
- BELCAR HISTORIC CUP
- SUPERSIXTIES
- NK GT&TC AND TRIUMPH COMPETITION & BRITISH HTGT
- COLMORE YOUNGTIMER TOURING CAR CHALLENGE (YTCC)
- TOURENWAGEN LEGENDEN
- CSCC INTERSERIES
- HISTORIC CHAMPIONSHIP '65
- HISTORIC CHAMPIONSHIP '81



A static control will be done before the car takes to the track of the circuit.

Maximum permitted: 107 dB, measured at the exhaust pipe.

SCHEDULE

Session 1 • 09:00 - 09:50

Session 2 • 10:00 - 10:50

Session 3 • 11:00 - 11:50

Session 4 • 13:00 - 13:50

Session 5 • 14:00 – 14:50

Session 6 • 15:00 - 15:50

Session 7 • 16:00 - 16:50

Session 8 • 17:00 - 17:50

Cost: 220 euros (including tax) per session and per car.

There are no reservations for free practice. Go to the administrative checks on Thursday morning, 1st floor of the F1 Pit Building – room 115, from 8:00 a.m., to buy your ticket for the session(s) of your choice.

Payment in cash or by credit card.

- All cars of the series mentioned above share the track, without distinction of year, cubic capacity or group.
- No passenger allowed in the cars taking part in untimed open practice.
 A derogation request can be submitted to Roadbook (<u>contact@roadbook.net</u>) for professional or similar instructors.
- The technical inspection of the car is not necessary to participate in the non-timed free practice.
- The spirit of competition is not required, but friendliness and respect for all participants, regardless of the category of the car.
- The circuit security service as well as the marshals will ensure that this spirit is respected. The competent authorities may exclude the car from the meeting (Friday Saturday Sunday), if the noise standards are not respected or in the event of dangerous behavior on the track.







4 How and When to reach the paddock?

For all the series • See the Map of the Paddock

• In due time, you will get from your promoter series an email with an " **Authorized Access**Pass " in PDF format. Print that PDF page and show it at the steward at the Gate:

FOR TRUCKS · MECHANICS · CAR-WORKSHOP · CAR + TRAILER :

-> Entrance BLANCHIMONT gate (maximum 4m height permitted)
Motorway Verviers - St.Vith (E421-A27) >> Exit n°11 : Stavelot

WHEN:

Wednesday, April 24: from 20:00 to 22:30.

The teams arriving before 20:00 or after 22:30

will be parked on standby in the karting area outside the circuit.

Thursday, April 25: from 07:30 to 22:00

Friday, April 26: from 07:30 to 21:00

- In exchange for the "Authorized Access Pass " page, the steward will stick on the windscreen of your vehicle the correct sticker-pass, according to the function of your vehicle.
- When you have the sticker on your windscreen you are free to leave or enter the paddock or car park 24h/24h.

FOR PRIVATE CARS:

-> Entrance STER gate

Motorway Verviers - St.Vith (E421-A27) --> Exit n°10 : Francorchamps

!! LA SOURCE gate is closed for cars. Pedestrian Only.





5 Coming with a Motor Home?

The access to the circuit for any motorhome will be allowed on reservation only and a 50 euros fee per motorhome (all taxes included) no matter where you are located.

Plots must be booked in advance

Please get in touch with Anne at anne@roadbook.net to know more.

6 Signing on

Location: 1st floor of the F1 Pit Building - Room 115

Thursday, April 25: from 08:00 till 11:45 & from 12:30 till 18:30

and/or Friday, April 26: from 08:00 till 60 minutes before your qualifying practices and/or Saturday, April 27: from 08:00 till 60 minutes before your qualifying practices

Wristbands will be given to each team and driver.

7 Transponders

Transponders will be recorded in the signing on room at the same time as your licence check. Only AMB transponders will be used. If your car has no transponder or a Chronolec transponder, we will provide you an AMB transponder in exchange for the licence of the driver.

The cost of transponder rental for the whole weekend is 30 euros all taxes included. Payment by credit card or cash on site.

8 Mandatory Safety Equipment

RACB Sport would like to remind what is the minimum equipment required to compete in Belgium, in order to avoid drivers being forced to buy new equipment on site or, at the worst being prevented from racing. See *Mandatory Safety Equipment* at the end of this book.

9 Inspection of Equipment

- At signing on, you will get your personal Inspection of Equipment form
- Inspection of equipment (helmet, overalls, gloves, shoes...) will be done in the room 127, 1st floor F1 Pit Building.
 See Mandatory Safety Equipment at the end of this book.
- The Equipment of each driver must be inspected.
- <u>Location</u>: 1st floor of the F1 Pit Building Room 127

Thursday, April 25: from 08:00 till 11:45 & from 12:30 till 18:30

and/or Friday, April 26: from 08:00 till 60 minutes before your qualifying practices and/or Saturday, April 27: from 08:00 till 60 minutes before your qualifying practices





10 Scrutineering of the Car

At signing on, you will get your *Scrutineering of the Car* form as well as the practical details to reach the technical area. See *Mandatory Safety Equipment at the end of this book.*

- Cars located in F1 garages or Endurance garages will be checked in their garage.
 The scrutineer goes to the car.
- Cars located inside the paddock will be checked in their own paddock.
 The car goes to the scrutineer area.

For all series, except Belcar Historic Cup, technical control will take place on Thursday from 8h30 and throughout the day, until 18h30.

On Friday, priority will be given to the grids according to the timing of the qualifying sessions of the day.

Belcar Historic Cup: information to be given at signing on.

11 Briefing

Briefing is **mandatory** for all drivers.

If no fine for non-presence at the briefing is mentioned in the series regulations, a fine of 250€ will be charged for non-presence at the briefing(s).

If the briefing of your race is at the same time as the qualifying practice of another race you are in, please advise us at signing on.

Location: 1st floor Pit Building - Room 132

By series

Spa 3 Hours	Saturday 27	15:15
Belcar Historic Cup	Friday 26	12:30
Supersixties by NK HTGT	Friday 26	08:35
NK GT&TC and TR Comp. & British HTGT	Friday 26	10:55
Colmore YTCC	Friday 26	09:50
Tourenwagen Legenden	Friday 26	10:20
CSCC Interseries	Friday 26	08:00
Historic Championship '65	Friday 26	09:15
Historic Championship '81	Saturday 27	12:15
		By schedule
		by schedule
CSCC Interseries	Friday 26	08:00
CSCC Interseries Supersixties by NK HTGT	Friday 26 Friday 26	_
	•	08:00
Supersixties by NK HTGT	Friday 26	08:00 08:35
Supersixties by NK HTGT Historic Championship '65	Friday 26 Friday 26	08:00 08:35 09:15
Supersixties by NK HTGT Historic Championship '65 Colmore YTCC	Friday 26 Friday 26 Friday 26	08:00 08:35 09:15 09:50
Supersixties by NK HTGT Historic Championship '65 Colmore YTCC Tourenwagen Legenden	Friday 26 Friday 26 Friday 26 Friday 26	08:00 08:35 09:15 09:50 10:20
Supersixties by NK HTGT Historic Championship '65 Colmore YTCC Tourenwagen Legenden NK GT&TC and TR Comp. & British HTGT	Friday 26 Friday 26 Friday 26 Friday 26 Friday 26	08:00 08:35 09:15 09:50 10:20 10:55



12 Noise Regulations

Whatever the car, drivers must meet the noise standards set by the circuit.

The maximum sound level permitted is mentioned for each race in the timetable of the meeting.

This is the maximum sound level per car, on the track (dynamic control), measured at 15m from the centreline of the track.

If the noise limit is not respected, the car is stopped and a static control is carried out. However, should it be observed that the car exceeds on three consecutive occasions the maximum permitted during the dynamic control, it will be excluded from the meeting.

13 Radio Communication Authorisation

Official communication from the Belgian Institute for Postal services and Telecommunications (BIPT)

Every user of radio communication equipment is obliged to be in possession of the authorization title to use his equipment on the circuit of Spa-Francorchamps during the meeting of the Spa Summer Classic.

Controls will be carried out by the BIPT at Spa-Francorchamps and, in the event of non-compliance, may result in legal proceedings and seizure of radio equipment. It is therefore imperative to apply for the required permits <u>via the BIPT website</u>.

Read also: https://www.bipt.be/consumers/events

BIPT also points out that the equipment used must comply with the regulations.

Some companies would provide non-compliant equipment.

One of the sine qua non conditions for a material to comply is that it bears the CE marking.

Pay attention, the "CE" marking should not be confused with the label "China Export ». Any non-compliant equipment will be seized by BIPT.



14 Oil Pollution Prevention

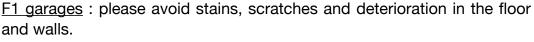
Official communication from the management of the Spa-Francorchamps circuit.

Every team must use a sheet of plastic or an oil drip tray under the racing car to protect the ground against oil pollution. If the soil is oil stained, please use oil absorbent granules to clean before leaving the circuit. For every remaining oil stain a penalty of €250 is invoiced by the circuit

management to the team.

F1 garages: please avoid stains, scratches and deterioration in the floor









15 Security Fire Instructions - Fuel - 1/3





15 Security Fire Instructions - Fuel - 2/3

APPENDIX 2 : FIRE PREVENTION REQUIREMENTS



B – 4970 STAVELOT Route de Malmedy 17 080/88.02.42 080/88.01.39

27 March, 2013.

your correspondant : Guy CLOSE E-mail : incendie@stavelot.be

Subject: fire safety- plans for the paddocks

Transportation and transferral of flammable materials:

- the total quantity transported must not exceed 240l per unit of transportation
- use securely closed metal containers with a maximum capacity of 60 litres
- compulsory presence of an assistant equipped with an extinguisher (6 kg powder or 6 litres foam
- no combustible items within proximity of transported hydrocarbon (e.g. tyres)
- no smoking or naked flames; keep away from ignited items, sparks, welding, etc.
- containers must be kept closed at all times whether empty or full
- transportation must be made in a utility vehicle designed for carrying loads
- correct electrical connection between the metallic container and earth before filling or emptying;
 - during such operations the containers must be unloaded from the vehicle in advance
- it is prohibited to enter the unloading area of a covered vehicle transporting flammable liquids with mobile lighting equipment other than that designed and built to avoid igniting flammable vapours which may have been released within the interior.

Where the transportation is made by towing:

- Maximum fuel storage per pit garage is 240 L
- the towing vehicle must be capable of towing and braking the load
- the tyres of the trailer must be suited to the type of ground in question and to the speeds reached by the towing vehicle
- the towing hook and trailer attachment must be CE approved
- a safety cable or chain secured to the trailing arm must be used to connect the towing hook
- each barrel must be individually secured
- a technical Marshal or assessor must be present while the pumps are opened to ensure that these safety regulations are observed and sanction those in breach.

Handling fuel within the pit:

- hand pumps, pneumatic pumps or explosion-proof electrical pumps. NO batteries
- compulsory presence of a supervisor equipped with an extinguisher and located 2 metres from the refuelling point
- fire-resistant clothing to be worn by persons located within 2 metres
- ensure stability and earthing of refuelling towers
- compulsory presence of absorptive substance in the stand never water
- compulsory presence of 2 extinguishers (8 kg powder or 8 I foam) in each stand





15 Security Fire Instructions - Fuel - 3/3

APPENDIX 2: FIRE PREVENTION REQUIREMENTS



B − 4970 STAVELOT Route de Malmedy 17 □ 080/88.02.42

080/88.01.39

27 March, 2013.

your correspondant : Guy CLOSE E-mail : incendie@stavelot.be

No smoking or naked flames:

- in the entire area around the tanker lorry
- . in the pit lane, in the stands, and within 5 metres of the back of the stands
- above the stands (boxes, mezzanines)

NO L.P.G. canisters:

- in the pit lane, in the stands, and within 5 metres of the back of the stands
- in any vehicle (authorised in marquees and under awnings)

No occupation of clearway/run-off areas:

- all the paddock road clearways.
- the 1 metre-wide clearway behind the stands.

N.B.: Authorised behind the stands: truck loading platform if lowered. Banners delimiting the stand if easily crossable.

Conformity of electric and gas installations:

- standards must be met
- gas and electric supply lines must be protected

Lt. Guy CLOSE, Chef de Corps ff.





DATE: Friday, Januari 05th 2024

OBJECT: Safety equipment of historic cars competing in Belgium

RACB Sport would like to remind what is the minimum equipment required to compete in Belgium, in order to avoid drivers being forced to buy new stuff on site or, at the worst being prevented from racing, which nobody likes to see.

Here are the main FIA safety rules for cars following Appendix K:

Driver equipment:



FIA 8856-2018 (FIA technical list N° 74)









(Embroidered on the backside of the collar)



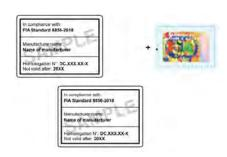




Shoes, gloves - FIA standards 8856-2000 (FIA Technical List N° 27)

FIA standards 8856-2018 (FIA technical list N° 74)









☐ Underwear, balaclava


FIA standard 8856-2000.

(FIA Technical list N° 27)

FIA standard 8856-2018

(FIA Technical list N° 74)





FIA homologated helmet: (FIA Technical list N° 25,33, 41, 49 and 69)

STANDARD DESIGNATION	LABEL EXAMPLE	Recognised to be used with FHR ¹	Recognised to be used without FHR
FIA 8860-2018 and 8860-2018-ABP	In compliance with: FIA Standard 8860-2018 Manufacturer Name of Manufacturer Sensi N° XX XXX Model Name Honologation N° ALXXXXXX Date of Manufacture JAN 2018 OF In compliance with: FIA Standard 8860-2018-ABP In compliance with: FIA Standard 8860-2018-ABP Sensi N° XX XXX Model Name Honologation N° ALXXXXXXABP Date of Manufacture JAN 2018 Size X5	YES	YES
NOT VALID AFTER 31.12.2028	In compliance with PFA Standard 8860-2010 Mary langurit Hebret Company Language Hebret Compan	YES	YES
FIA 8859-2015	FIA Standard 889-2015 Manufactures (Allino) Series (AManufactures Victoria Constitution) Financia (AManufactures Victoria C	YES	YES



FIA Standard 8860-2010

(FIA Technical List FIA N° 33)







FIA Standard 8860-2018

(FIA Technical List FIA N° 69)



Car Equipment:

☐ Safety harness (If required by regulation),

FIA standard 8853/98 et 8854/98

(FIA Technical List N° 24)

FIA standard 8853-2016

(FIA Technical List N° 57)





Racing seat, if original seats are changed it must be for seat system for which the FIA Homologation is valid.

(See mention NOT VALID AFTER xxxx)

FIA standards8855-1999 (valid 5 years)

(Liste technique FIA N° 12 & 39)



FIA standards 8862-2010 (valid 10 years)

(Liste technique FIA N° 40)







NOUVELLE ETIQUETTE EN VIGUEUR A COMPTER DU 01.01.2012 NEW LABEL IN EFFECT AS FROM 01.01.2012



FIA standards 8855-2021 (valid 10 ans)

(Liste technique FIA N° 91)





Handheld fire extinguisher, min 2kg powder / 2.4ltr AFFF, fixed with a purposebuilt cradle bolted to the car body and retaining metallic bands through this, as opposed to just retaining straps attached directly to the body. (FIA Technical list N° 16)



It is recommended to use installed systems (FIA technical list 16), in that case extinguisher bottle must be attached with metallic band tightened with screws.



All fire extinguishers must have been inspected within two years with the dated inspection sticker clearly visible.

FIA standards 8865-2015 - FIA standards 8876-2022

(FIA Technical List N° 52 & 97)



100% Classe V – Autre carburant spécifique

Couleur de fond de l'étiquette : Classe I – blanc Classe II – jaune Classe III – argent Classe V – vert Classe V – turquoise Un agent extincteur approuvé à utiliser avec plusieurs classes de feu – or

Classification of fires:

Class II – Petrol I n accordance with Art. 9 of Article 252 of the 2014 Appendix J
Class III – Petrol + up to 30% ethanol
Class III – Diesel in accordance with Art. 9 of Article 252 of the 2014 Appendix J
Class III – Ethanol up to 100% or methanol up to 100%

Class V - Any other specific fuel

Label background colours:
Class I - white Class III - yellow Class III - sliver
Class IV - green Class V - turquoise
An extinguishing medium approved for use on more than one class of fire - gold

Circuit breaker controlled easily from inside by the driver seated.

(See App J - Art.253.13)



Metal tow ring (between 80 mm and 100 mm) or towing strap, front and rear, indicated with a contrasting color arrow on the body (not for single-seat cars).
A red rain light is mandatory, mounted less than 10 cm from the car center-line of the back of the car. The light must be either incandescent and of a power of at least 21 Watts, or of LED type. (FIA Technical list N° 19)

FIA standard 8853-2016

(Liste technique FIA N° 76



The fuel tank must be filled with safety foam. (Other than original)

NON VALABLE APRÈS LE 31.12.2017 NOT VALID AFTER 31.12.2017

NOUVELLE ETIQUETTE EN VIGUEUR A COMPTER DU 01.01.2013 NEW LABEL IN EFFECT AS FROM 01.01.2013

RESERVOIRS RECERTIFIES AVANT LE 01.07.2017 BLADDERS RE-CERTIFIED BEFORE 01.07.2017

RESERVOIRS RECERTIFIES A PARTIR DU 01.07.2017

BLADDERS RE-CERTIFIED AS FROM 01.07.2017





Homologation label (see above)

Validity extended until end: June 2007



This label substitutes the homologation label

In the case of an aluminum tank there is no validity date and must be in excellent condition.

In case of a safety fuel tank (FT3-1999, FT3.5-1999 & FT5-1999) is required or installed it must be within the validity of homologation (Appendix J Art. 253.14).



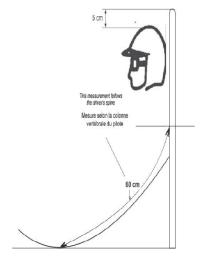
☐ The ROPS (Roll Over Protection Structure) must conform to appendix K.



It must be padded with FIA 8857-2001 type A approved foam where driver helmet could come in contact with the ROPS.

(FIA Technical list N° 23)

The structure in all open cars must be a minimum of 5 cm above the top of the driver's and co-drivers helmets at all times.



☐ Two rear-view mirrors must be fitted, with min. total glass area of 90 cm².



FHR wearing: (Frontal Head Restraint)

The proof of "period specification" is always to be provided by the competitor.

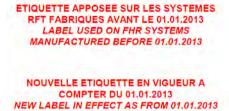
- Is mandatory for the F1 from period G (from 01/01/1968).
- Is more than recommended for Young Timer (period J1 & J2 from 01/01/1982)
- Frontal Head Restraint [FHR system] will probably be mandatory in the coming years for all cars Old Timer as Young Timer.

(FIA Technical Lists N° 29 et 36)

FIA standards <u>8858-2002 ou 8858-2010</u>

Systèmes de retenue frontale de la tête (RFT) approuvés par la FIA FIA approved frontal head restraint (FHR) systèmes 1. Système HANS® JHANS® system Les systèmes Hans doivent être approuvés selon les normes FIA 8858-2002 ou 8858-2010 HANS devices shall be approved according to FIA standards 8658-2002 or 8858-2010 Veuillez consulter la Liste Technique n° 29 pour connaître les systèmes HANS approuvés par la FIA. Please consult Technical List n° 29 to see which HANS devices are approved by the FIA 2. Systèmes Hybrid® Hybrid® system Les systèmes Hybrid doivent être approvés selon la norme FIA 8858-2010 Hybrid devices shall be approved according to FIA standard 8838-2010 Veuillez consulter la Liste Technique n° 29 pour connaître les systèmes Hybrid approvés par la FIA. Please consult Technical List n° 29 to see which Hybrid devices are approved by the FIA







- When buying new harness pay attention that some harness can only be used with the Frontal Head Restraint system. (FHR only)
- When buying new equipment, always check carefully that this equipment has the latest homologation. (FIA ISO6940, FIA-1986, ...)